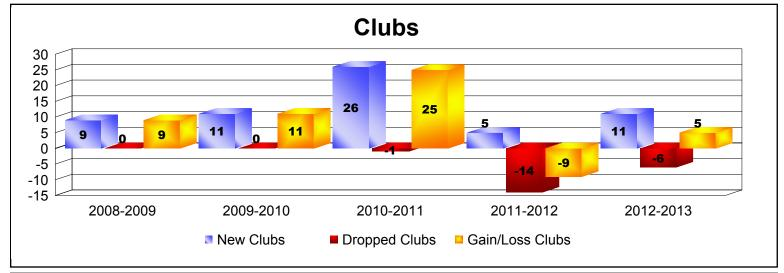
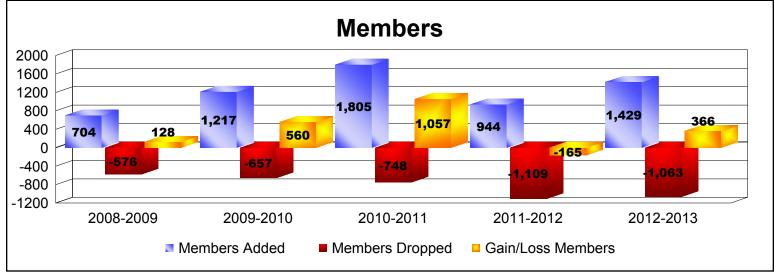
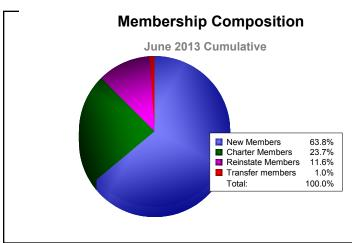
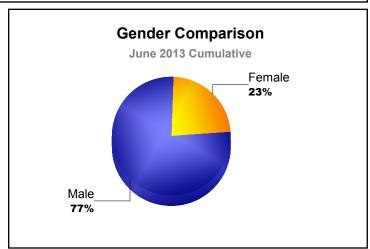
District 324B3 As of June 2013 Cumulative

Year	New Clubs	Dropped Clubs	Gain/ Loss Clubs	New Members	Charter Members	Reinstate Members	Transfer Members	Total Member Added	Total Members Dropped	Gain/ Loss Members
2008-2009	9	0	9	431	246	21	6	704	-576	128
2009-2010	11	0	11	905	251	55	6	1217	-657	560
2010-2011	26	-1	25	1085	641	73	6	1805	-748	1057
2011-2012	5	-14	-9	800	105	30	9	944	-1109	-165
2012-2013	11	-6	5	911	338	166	14	1429	-1063	366
Average	12	-4	8	826	316	69	8	1220	-831	389









MBR0065 Page 1 of 1 9/12/2013 11:19:48AM